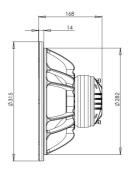


12CXN76

Coaxials - 12.0 Inches



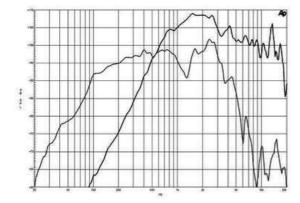


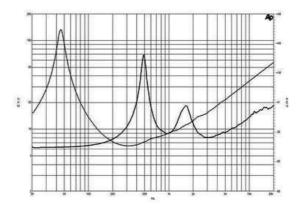


- 700 W continuous program power capacity
- 80° nominal coverage45 18000 Hz response
- 99 dB sensitivity
- 50.5 mm (2") HF unit exit diameter
- Single Neodymium magnet assembly



Coaxials- 12.0 Inches





SPECIFICATIONS

Nominal Diameter	320 mm (12.0 in
Nominal Impedance	8 Ω
Minimum Impedance LF	6.5 Ω
Minimum Impedance HF	8.0 Ω
Frequency Range	45 - 18000 H
Dispersion Angle ¹	80
Woofer Cone Treatment WP Wa	aterproof Front Side
Magnet Material	Neodymium Ring

SPECIFICATIONS LF UNIT

LF Sensitivity ²	99.0 dB
LF Nominal Power Handling ³	350 W
LF Continuous Power Handlin	g ⁴ 700 W
LF Voice Coil Diameter	76 mm (3.0 in)
LF Winding Material	Copper
LF Flux Density	1.15 T
Former Material	Glass Fibre
Winding Depth	16.2 mm (0.64 in)
Magnetic Gap Depth	8.0 mm (0.31 in)

SPECIFICATIONS HF UNIT

HF Sensitivity ⁵	105.0 dB
HF Nominal Power Handling	6 80 W
HF Continuous Power Handl	ing ⁷ 160 W
HF Voice Coil Diameter	75 mm (3.0 in)
HF Winding Material	Aluminium
HF Flux Density	1.9 T
Diaphragm Material	Polyester/Titanium
Recommended Crossover ⁸	1.2 kHz
Inductance	0.14 mH

PARAMETERS

Resonance Frequency	42 Hz
Re	5.0 Ω
Qes	0.2
Qms	8.0
Qts	0.19
Vas	120.0 dm ³ (4.2 ft ³)
Sd	522.0 cm ² (80.9 in ²)
ηο	4.1 %
Xmax	4.0 mm
Xvar	6.0 mm
Mms	47.0 g
BI	17.6 Txm
Le	0.8 mH
EBP	210 Hz

MOUNTING AND SHIPPING INFO

Overall Diameter	315 mm (12.4 in)	
Bolt Circle Diameter	298 mm (11.7 in)	
Baffle Cutout Diameter	282 mm (11.1 in)	
Depth	170 mm (6.7 in)	
Flange and Gasket Thickness	14 mm (0.55 in)	
Net Weight	5.0 kg (11.0 lb)	
Shipping Units	1	
Shipping Weight	6.3 kg (13.89 lb)	
Shipping Box 425x425x224 mm (16.73x16.73x8.82 in)		

SERVICE KIT

Service Kit LF	RCK12CXN768
Replacement diaphragm	MMD9028M

- Included by -6 dB down points.
 Applied RMS Voltage is set to 2.83V.
 2 hours test made with continuous pink noise signal within the range Fs-10Fs. Power calculated on rated nominal impedance. Loudspeaker in free air.
 Power on Continuous Program is defined as 3 dB greater than the Nominal rating.
 Applied RMS Voltage is set to 2.83V.
 2 hour test made with continuous pink noise signal within the range from the recommended crossover frequency to 20 kHz. Power calculated on rated nominal impedance. Loudspeaker in free air.
 Power on Continuous Program is defined as 3 dB greater than the Nominal rating.
 12 dB/oct. or higher slope high-pass filter.